

CL 600/700/800 ROC 100/200/300/400/500/600

Bare Finish Panel

RhinoROC® bare finish panels are manufactured from cold rolled steel resistance welded, light weight cement-filled steel panels are specifically designed to accommodate dynamic loads and to withstand some of the highest ultimate loads in the industry. The design incorporates a classic 64 domes bottom shell with cross-beams and 4-ribbed beams strengthen center and perimeter of the panel, total 140 resistance welds dramatically improved edge load capacities, and overall panel durability.





Panel



1 Top Steel-plate

Thickness: Various

Material: Cold rolled steel (SPCC)

Bottom Shell

Material: Cold rolled steel (ST14) Construction: Classic 64-dome design Stiffening Rib: Cross beams + 4-ribbed beams

3 Cement Injection

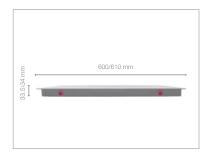
Material: Light weight cement filled Seal: Plastic plug, pink color


Description

RhinoROC® bare finish panels are manufactured from cold rolled steel resistance welded, light weight cement-filled steel panels are specifically designed to accommodate dynamic loads and to withstand some of the highest ultimate loads in the industry. The design incorporates a classic 64 domes bottom shell with cross-beams and 4-ribbed beams strengthen center and perimeter of the panel, total 140 resistance welds dramatically improved edge load capacities, and overall panel durability.

Features

- Accommodates maximum dynamic loads to 33kN
- Interchangeable with other Roc panels
- Quiet, with a solid feel underfoot
- Powder-coated, protective epoxy finish



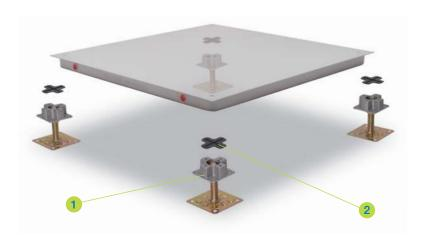


Panel Type	Panel Size	Core Material	Panel Construction	Panel Thickness (Nominal)	System Weight (Typical)	
CL 600	600mm square	Light weight cement-filled	Cold rolled steel resistance welded	33.50 mm	37 kg/m²	
CL 700	600mm square	Light weight cement-filled	Cold rolled steel resistance welded	33.50 mm	38 kg/m²	
CL 800	600mm square	Light weight cement-filled	Cold rolled steel resistance welded	33.50 mm	39 kg/m²	
ROC 100	600/610mm square	Light weight cement-filled	Cold rolled steel resistance welded	33.50 mm	42 kg/m²	
ROC 200	600/610mm square	Light weight cement-filled	Cold rolled steel resistance welded	33.50 mm	45 kg/m²	
ROC 300	600/610mm square	Light weight cement-filled	Cold rolled steel resistance welded	34.00 mm	48 kg/m²	
ROC 400	600/610mm square	Light weight cement-filled	Cold rolled steel resistance welded	34.00 mm	51 kg/m²	
ROC 500	600/610mm square	Light weight cement-filled	Cold rolled steel resistance welded	34.00 mm	54 kg/m²	
ROC 600	600/610mm square	Light weight cement-filled	Cold rolled steel resistance welded	34.00 mm	56 kg/m	

RhinoROC® Bare



System



Standard Pedestal


Electro-galvanized steel made base assembly with aluminum die-casted head pedestal is suitable for raised floors with a finished floor height from 50mm to 1800mm. Material: Head: Aluminum alloy Base: Steel, yellow galvanized.

Cross Gasket

Plastic conductive material with sound proofing and sealing functions, equipped with a cross ribs for the positioning of panels.

Thickness: 2.0mm

Pedestal



Head Assembly Aluminum die casting Cross-head design

Base Assembly Threaded rod: M18

Base plate: 100mm × 100mm × 2.0mm

3 FFH (Finished Floor Height)

50mm to 150mm (alu. cross-head) 150mm to 300mm (steel cross-head) 300mm to 1800mm (bolted stringer)

Adjusting Range

- +/-15mm (FFH50-150) +/-25mm (FFH150-600)
- +/-30mm (FFH600-1200)
- +/-40mm (FFH1200-1800)

Performance

- This cornerlocked understructure system is tested in accordance with USA CISCA
- Panel deflection at centre edge must not exceed 2.5mm
- Performance to a safety factor of 3 x static load
- Fire performance 2-hour fire rating according to ASTM E119



	Understructure	Performance	Static Loads			Rolling Loads		Impact
Panel Type		Grades	Concentrated Load	Ultimate Load (Safety Factor* 3.0)	Uniform Load	10 Passes	10,000 Passes	Loads
CL 600	Corner Locked	Medium Duty	600 lbs 2.67 kN	1,800 lbs 8.01 kN	250 lbs/ft² 12 kN/m²	400 lbs 1.78 kN	200 lbs 0.89 kN	150 lbs 0.67 kN
CL 700	Corner Locked	Medium Duty	700 lbs 3.11 kN	2,100 lbs 9.34 kN	275 lbs/ft² 13 kN/m²	500 lbs 2.22 kN	300 lbs 1.33 kN	150 lbs 0.67 kN
CL 800	Corner Locked	Medium Duty	800 lbs 3.56 kN	2,400 lbs 10.68 kN	300 lbs/ft² 14 kN/m²	600 lbs 2.67 kN	400 lbs 1.78 kN	150 lbs 0.67 kN
ROC 100	Corner Locked Bolted Stringer	Medium Duty	800 lbs 3.56 kN	2,400 lbs 10.68 kN	300 lbs/ft² 14 kN/m²	600 lbs 2.67 kN	400 lbs 1.78 kN	150 lbs 0.67 kN
ROC 200	Corner Locked Bolted Stringer	Heavy Duty	1,000 lbs 4.45 kN	3,000 lbs 13.34 kN	350 lbs/ft² 17 kN/m²	800 lbs 3.56 kN	600 lbs 2.67 kN	150 lbs 0.67 kN
ROC 300	Corner Locked Bolted Stringer	Extra Heavy Duty	1,250 lbs 5.56 kN	3,750 lbs 16.68 kN	400 lbs/ft² 19 kN/m²	1,000 lbs 4.45 kN	800 lbs 3.56 kN	150 lbs 0.67 kN
ROC 400	Corner Locked Bolted Stringer	Super Heavy Duty	1,500 lbs 6.67 kN	4,500 lbs 20.02 kN	450 lbs/ft² 22 kN/m²	1,250 lbs 5.56 kN	1,000 lbs 4.45 kN	150 lbs 0.67 kN
ROC 500	Corner Locked Bolted Stringer	Industrial Heavy Duty	2,000 lbs 8.90 kN	6,000 lbs 26.70 kN	550 lbs/ft² 26 kN/m²	1,500 lbs 6.67 kN	1,250 lbs 5.56 kN	200 lbs 0.89 kN
ROC 600	Corner Locked Bolted Stringer	Military Heavy Duty	2,500 lbs 11.12 kN	7,500 lbs 33.36 kN	650 lbs/ft² 31 kN/m²	2,000 lbs 8.90 kN	1,500 lbs 6.67 kN	200 lbs 0.89 kN



Corporate Headquarters

111 S.K.V. Building, 4th Floor Soi Sansabai, Klongton Klongtoey, Bangkok 10110 Thailand T/ (662) 661 2990 F/ (662) 661 2991

China Office

593, Tongjiang Road Jintian Plaza 828-830 Changzhou 213022 Jiangsu, China T/ (86) 519 8988 3171 F/ (86) 519 8988 3901

Hong Kong Office

Unit 908, 9/F, LT Tower 31 Chong Yip Street Kwun Tong, Kowloon Hong Kong T/ (852) 2865 6816 F/ (852) 2865 6813

Production Unit

Hengshanqiao Wujin District Changzhou 213119 Jiangsu, China T/ (86) 519 8860 7959 F/ (86) 519 8860 5659

www.RhinoAccessFloors.com